ENERGY SECTOR





ISKRA iMC 784 / MC 784 ADVANCED POWER QUALITY ANALYZER CLASS A ACCURACY CERTIFIED

• **RELEVANT FOR** PQ MONITORING DEVICE FOR DETECTION AND ANALYSIS OF LOCAL PQ DEVIATIONS, TRANSIENTS, ALARMS AND PERIODIC MEASUREMENTS.



KEY PROPERTIES







POWER QUALITY PARAMETERS AT YOUR FINGERTIPS

POWER QUALITY ANALYSIS

ACCORDING TO EN50160 WITH AUTOMATIC PQ REPORT GENERATION

USER FRIENDLY **SETTING AND ANALYSIS SOFTWARE** MiOen

INTERNAL MEMORY (UP TO 8 GB)

FOR RECORDING ALL MEASURED PARAMETERS, DISTURBANCES, WAVEFORMS, ALARMS, PQ REPORTS AND TIME-STAMPED DETAILS ABOUT ANOMALIES.

MEASUREMENT OF 4 VOLTAGES AND 4 CURRENTS WITH 32 kHz

SAMPLING TIME

UP TO 20 INPUT AND OUTPUT MODULES FOR CONTROL PURPOSES AND

MONITORING OF OTHER PHYSICAL PARAMETERS (TEMP., WIND SPEED, PRESSURE...)

COMPREHENSIVE 0.2S ENERGY MEASUREMENT FEATURE

(4 QUADRANT ENERGY MEASUREMENT, 8 COUNTERS, UP TO 4 TARIFFS, TARIFF CLOCK, PULSE OUTPUTS...)

HIGH ACCURACY (0.1%)

AS REOUIRED WITHIN EN61000-4-30 Ed. 3 CLASS A

WAVEFORM AND TRANSIENT

RECORDER WITH PROGRAMMABLE SAMPLING TIME (> 600 SAMPLES / PERIOD), PRE-TRIGGER AND POST-TRIGGER TIME

AUTOMATIC MEASURING RANGE

UP TO 1000 VRMS, 12.5 A DIRECT CONNECTION

SERIAL, USB AND ETHERNET COMMUNICATION MODBUS, DNP3,

FTP AND IEC61850 Ed.2 COMMUNICATION PROTOCOLS

STANDARDIZED PQDIF AND COMTRADE FORMAT SUPPORT FOR

STORING RECORDER DATA

AVAILABLE WITH STANDARD 128 X 128 PIXEL DISPLAY OR 5,7" COLOR TFT DISPLAY (OPTION)

WIDE FREQUENCY MEASUREMENT RANGE 16 - 400 Hz

FEATURES EXPLANATION

VOLTAGE QUALITY EVALUATION

PHENOMENA	PQ PARAMETERS	
FREQUENCY VARIATIONS	FREQUENCY DISTORTION	
VOLTAGE VARIATIONS	VOLTAGE FLUCTUATION VOLTAGE UNBALANCE	165
VOLTAGE CHANGES	RAPID VOLTAGE CHANGES FLICKER	ATICEN 50160
VOLTAGE EVENTS	VOLTAGE DIPS VOLTAGE INTERRUPTIONS VOLTAGE SWELL, INRUSH CURRENT	AUTOMATIC EN 50160 AUTOMATIC EN 50160 REPORT GENERATION REPORT RECORDIN
HARMONICS & THD	THD INTERHARMONICS SIGNALLING VOLTAGE	TRANSIL

TECHNICAL DATA

MEASUREMENT INPUTS

NOMINAL FREQUENCY RANGE	50 - 60 Hz
MEASURING FREQUENCY RANGE	16 - 400 Hz

CURRENT MEASUREMENTS

NUMBER OF CHANNELS	4
SAMPLING RATE	31 kHz
NOMINAL VALUE (I _{NOM})	1 A, 5 A

VOLTAGE MEASUREMENTS

NUMBER OF CHANNELS	4 ⁽¹⁾
SAMPLING RATE	31 kHz
MIN. VOLTAGE FOR SYNC.	$1\mathrm{V}_{\mathrm{rms}}$
NOMINAL VALUE (U _N)	500 V _{LN} ; 866 V _{LL}

 $^{^{(1)}\,4^{}th}$ Channel is used for measuring $U_{\mbox{\tiny EARTH-NEUTRAL}}$

BASIC ACCURACY

MEASURAND	ACCURACY	
VOLTAGE L-N, L-L	± 0.1%	ACC. TO EN 61557-12
CURRENT	± 0.1%	ACC. TO EN 61557-12
ACTIVE POWER $(I_N = 5 A)$	± 0.2%	ACC. TO EN 61557-12
ACTIVE POWER $(I_N = 1 A)$	± 0.5%	ACC. TO EN 61557-12
ACTIVE ENERGY	CLASS 0.2S	ACC. TO EN 62053-22
REACTIVE ENERGY	CLASS 0.5S	ACC. TO EN 62053-24
FREQUENCY (f)	± 0.01 Hz	ACC. TO EN 61557-12
POWER FACTOR (PF)	± 0.5%	ACC. TO EN 61557-12
THD (U)	± 0.3%	ACC. TO EN 61557-12
THD (I)	± 0.3%	ACC. TO EN 61557-12
REAL TIME CLOCK (RTC)	< ± 1s / DAY	ACC. TO EN 61000-4-30
TDD	< ± 0.3 %	ACC. TO IEEE-519

TRIGGERS & RECORDERS

PQDIF/COMTRADE DATA FORMAT

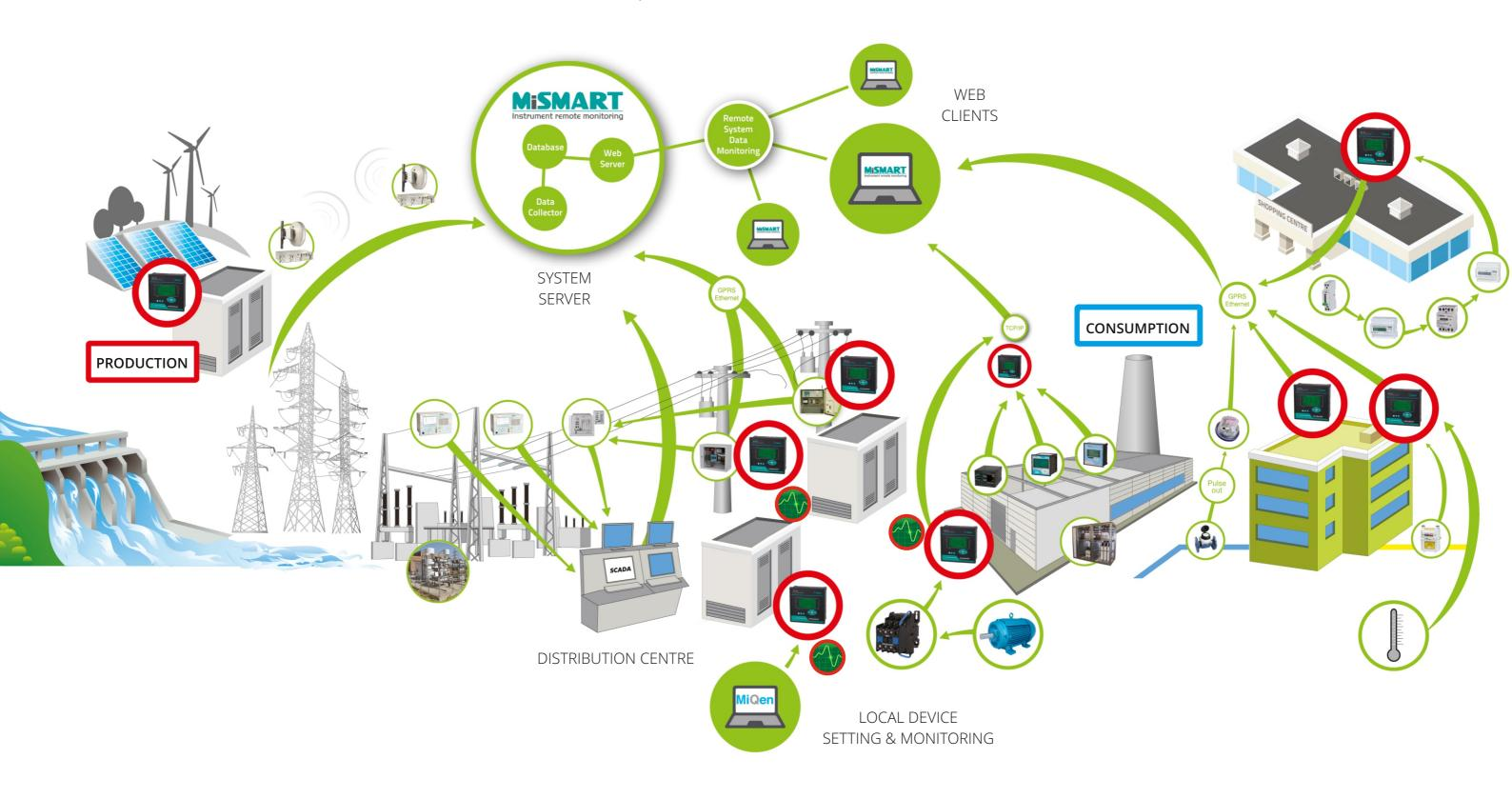
8 GB OF INTERNAL MEMORY

625 SAMPLES/CYCLE RECORDING

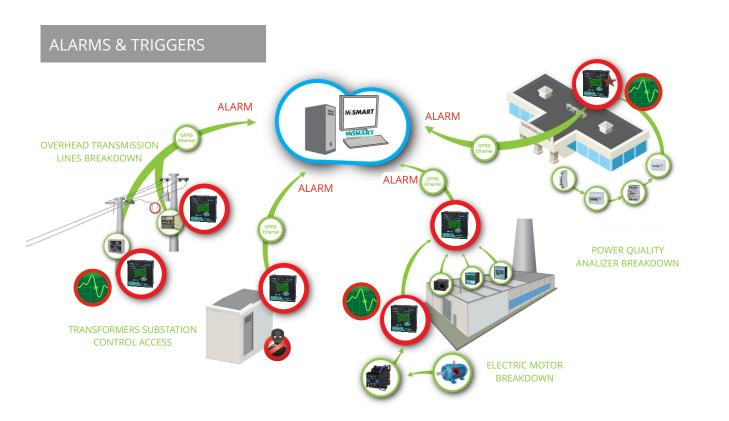
RECORDERS: WAVEFORM, DISTURBANCE, PQ EVENT, PERIODIC TREND
TRIGGERS: EXTERNAL DEVICE, LOGICAL/DIGITAL INPUT, COMBINED,

TRANSIENT, PQ EVENT

THE QUALITY ANALYZER CAN BE USED IN ELECTRICITY (DISTRIBUTION AND TRANSMISSION SUBSTATION)
AND INDUSTRIAL (PRODUCTION AND INDUSTRIAL ENERGY CONSUMPTION)
SEGMENTS AT LOW-VOLTAGE, MEDIUM-VOLTAGE AND HIGH-VOLTAGE LEVELS.



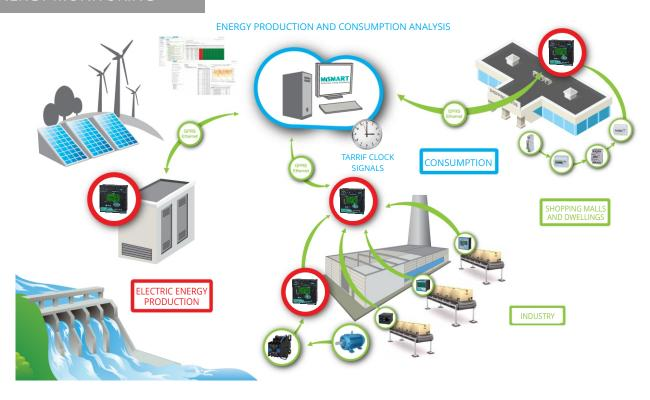
USE OF INPUT/OUTPUT MODULES & APPLICATION



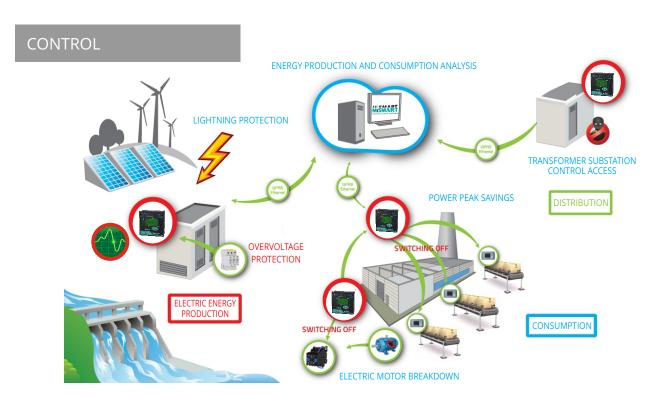
- POWER QUALITY ANALYZER FUNCTIONS
- UP TO 32 ALARMS
- TRANSIENT, PQ EVENT, EXTERNAL & COMBINED TRIGGERS
- COMTRADE/PQDIF DATA RECORDS (OPTIONAL)

- FAST NOTIFICATION OF FAULTS IN A SYSTEM
 CAN BE VIEWED ON DEVICE OR DOWNLOADED
- WAVEFORM, DISTURBANCE, PQ AND TREND RECORDS

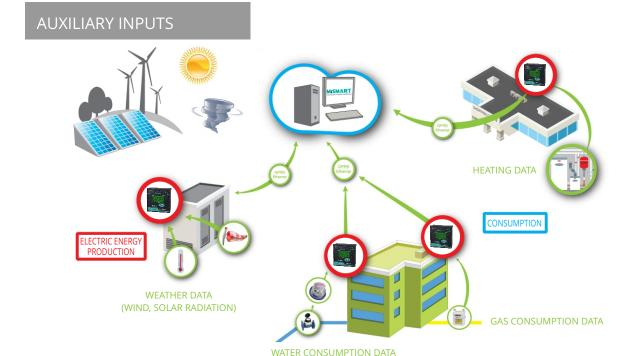
ENERGY MONITORING



INPUT/OUTPUT MODULES USE



- INPUT SIGNALS FROM PLC
- SECONDARY PROTECTION FUNCTIONS
- SUBSTATION ACCESS CONTROL



• MEASUREMENT OF WATER, HEAT, GAS ETC. CONSUMPTION VIA PULSE INPUTS

• MEASUREMENT OF SOLAR RADIATION, TRANSFORMER STATION TEMPERATURE, WIND SPEED ETC.

